



Portfolio Manager's View

02 December 2021

Fund Management Department

Regional

1. It has been a while since we commented on the Covid-19 virus itself. Just as we thought that we can look forward to the normalisation of our economies and daily activities, we received the jolt of a new Omicron variant that has replaced the Delta variant as the dominant variant in South Africa in double quick time, i.e. highly transmissible. Despite encouraging anecdotes that many have only experienced mild illness from Omicron, it's still premature to make any conclusive statements on severity. It will be at least another few weeks, to find out if Omicron will burden healthcare systems and if current vaccines will still be effective against it.

However, we have learned much in almost two years to prescribe a rational response to the threat. Many countries are now quicker to react, to impose targeted (not nationwide) travel restrictions to try to buy time. Failing to prepare for a worst-case scenario would be a potentially disastrous mistake. These are necessary noises that will still affect equity market sentiment. As Singapore's Prime Minister Lee Hsien Loong said, "we may be forced to take a few steps back before we can take more steps forward".

-continued

- 2. At US Fed Chair Jerome Powell's testimony to the Senate Covid Panel, Powell delivered a surprisingly hawkish message. "Transitory" has now been removed from his narrative although the timeline for inflationary pressures to subside remains sometime in the second half of 2022. The uncertainty over persistently high inflation near-term has increased, the possibility of even more supply chain disruptions due to Omicron. December's FOMC Meeting will focus on discussion if it is now appropriate to speed up asset purchase taper by a few months. Non-farm payrolls this Friday and CPI before this next FOMC will create much volatility. Strong numbers are likely to open the door to a nearer timeline for rate hikes.
- 3. Last week, we reported that China's October economic data-points surprised positively. The latest November Manufacturing Purchasing Managers' Index at 50.1 and Production Index at 52.0 indicated a return into expansionary territory. Fourth quarter GDP may surprise on the upside. It is likely that momentum can continue with buyers likely to anticipate Omicron disruptions and the risk of an extended Chinese New Year factory shutdown and stock up more. We remain constructive on China for the coming year.

Malaysia

- 1. The KLCI closed at 1,517 @ 25.11.2021, a decline of -4.4% MoM. Last week, Metals & Mining (+1.1%) and Technology (+1.1%) were the best performing sectors. In contrast, Oil & Gas (-4.4%), Construction & Material (-2.4%) and Healthcare (-2.0%) were the worst performing sectors. Year-to-date @ 25.11.2021, the KLCI has retreated by -6.7%.
- 2. The emergence of the Omicron variant has delayed Malaysia's transition into the endemic phase. In response to the variant, Malaysia has banned travelers from countries with reported cases of Omicron. The list may be expanded to more countries if others start to report similar cases.
 - On a positive note, Malaysia's vaccination levels status remains one of the highest in the region with 97% of the adult population and 86% of the total population being fully vaccinated. Average ICU utilization rates remains manageable at 62%.
- 3. The Sep-quarter (3Q) reporting season has recently ended. In 3Q, more companies have beaten expectations with fewer companies disappointing compared to 2Q. However, consensus earnings for 2022 have edged lower since the beginning of 2021. This weak earnings trend is likely to continue in the short-term and will result in downward revision in index targets for 2022.

-continued

- 4. Oil prices has dropped from \$83/bbl to \$70/bbl in the past 7 days. In addition to the release of strategic oil reserves from US and its allies, the emergence of Omicron has sparked worries of another wave of COVID cases and possibility of movement restrictions. We oil prices will recover and move higher in 2022 due to chronic underinvestment in new capacity, OPEC+ shortage of spare oil capacity and restocking of strategic reserves.
- 5. In our view, the KLCI's valuations remain undemanding. Based on KLCI level of 1,517 @ 25.11.2021 and using consensus market EPS integer of 106 for 2022, the market is trading at a PER of 14.3x (see Exhibit 5). This is -1 standard deviation below its long-term average of approximately 15.2x. The market PBR of 1.5x (below 5-year average) and DY of 4.0% (above 5-year average) are also supportive of the stockmarket (see Exhibit 6 & 7). Finally, Malaysia is trading at a 2% discount against Asia ex-Japan's PER at the low end of its 5-year range of 0% to +40% premium (excluding the pandemic period in 2020 see Exhibit 8).

Exhibit 1: FBMKLCI Consensus Earnings Per Share (EPS) @ 25.11.21

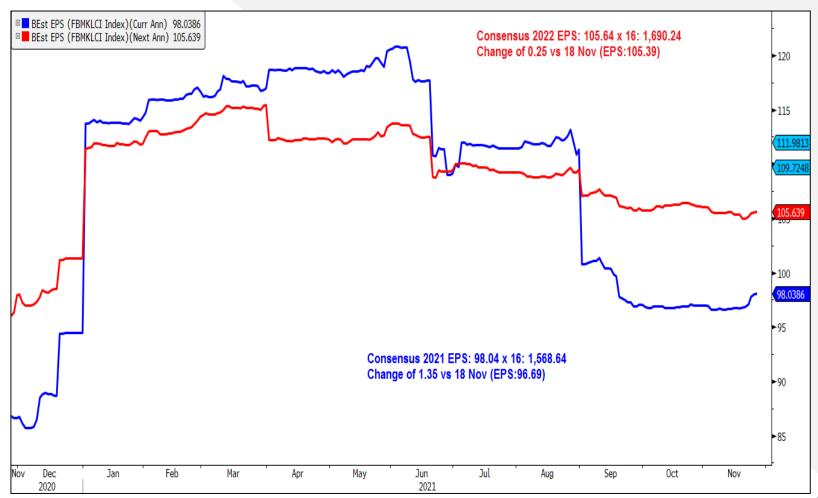


Exhibit 2: Sector Performances (Week-on-Week) @ 25.11.21

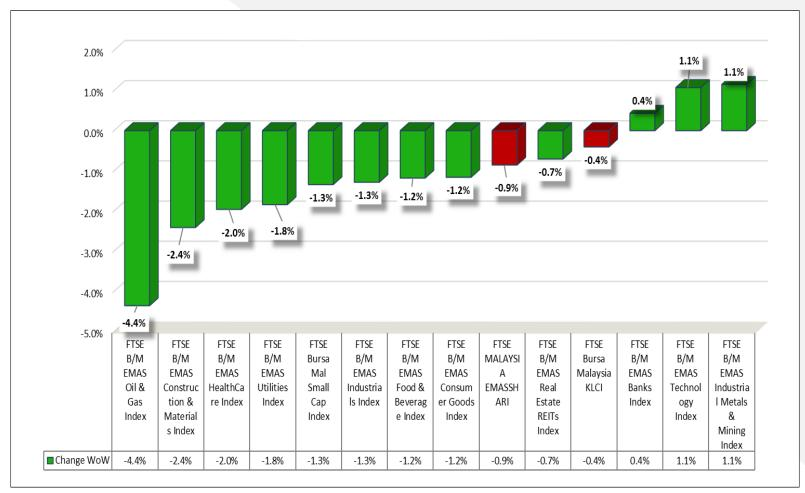


Exhibit 3: Sector Performances (Year-to-Date) @ 25.11.21

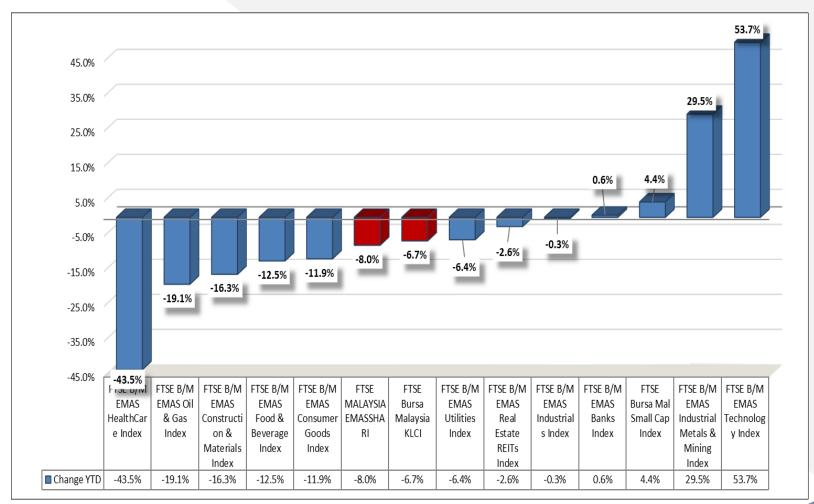


Exhibit 4: Performance of Indices (Year-to-Date) @ 25.11.21

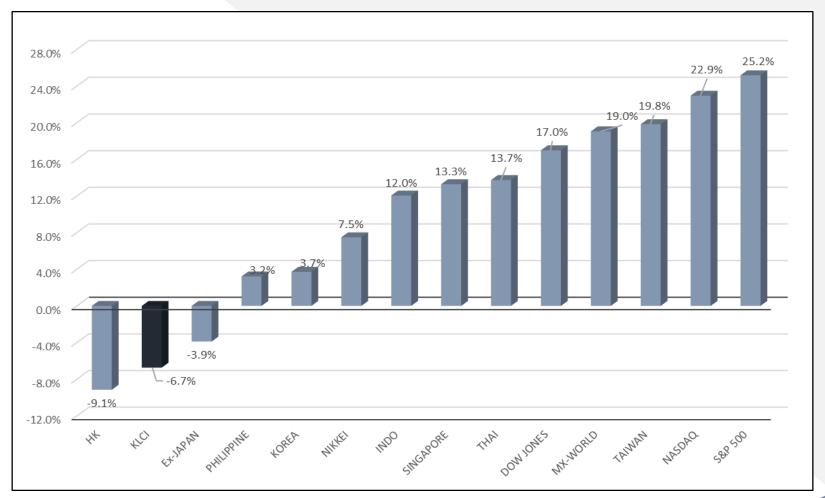


Exhibit 5: KLCI 12M Forward PE @ 25.11.21



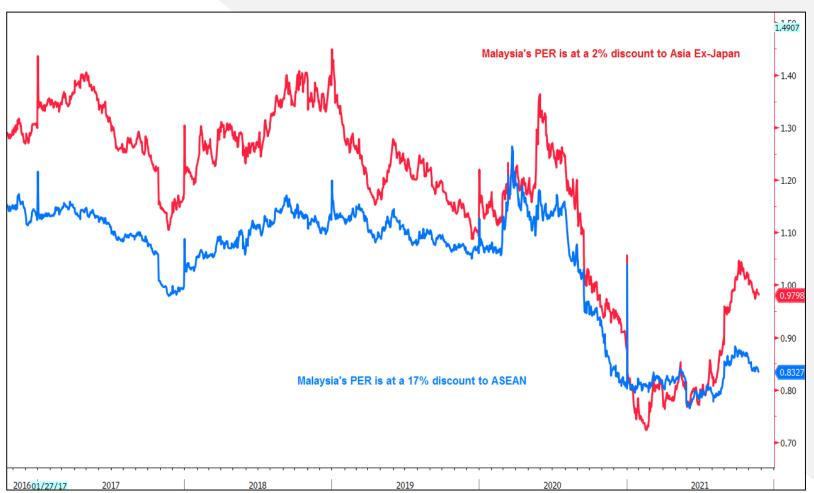
Exhibit 6: KLCI 12M Forward PB @ 25.11.21



Exhibit 7: KLCI 12M Forward Dividend Yield @ 25.11.2021



Exhibit 8: Malaysia's Relative PE to the Region



Disclaimer

This document is prepared for general circulation and for information purposes only and under no circumstances should it be considered or intended as an offer to sell or a solicitation of an offer to buy the securities referred to herein. Investors should note that values of such securities, if any, may fluctuate and that each security's price or value may rise or fall. Opinions or recommendations contained herein are in form of technical ratings and fundamental ratings. Fundamental ratings include various financial data from the income statement, balance sheet, and cash flow statement items such as sales, profit, all important ratios, cash flows, working capital, cash conversion cycle and etc. over the past quarters and years. Technical ratings may differ from fundamental ratings as technical valuations apply different methodologies and are purely based on price and volume-related information extracted from the relevant jurisdiction's stock exchange in the equity analysis. Accordingly, investors' returns may be less than the original sum invested. Past performance is not indicative of future performance. This document is not intended to provide personal investment advice and does not take into account the specific investment objectives, the financial situation and the particular needs of persons who may receive or read this document. Investors should therefore seek financial, legal and other advice regarding the appropriateness of investing in any securities or the investment strategies discussed or recommended in this document. The information contained herein has been obtained from sources believed to be reliable but such sources have not been independently verified by Apex Investment Services Berhad ("AISB") and consequently no representation is made as to the accuracy or completeness of this document by AISB and it should not be relied upon as such. Accordingly, AISB and its officers, directors, associates, connected parties and/or employees (collectively, "Representatives") shall not be liable for any direct, indirect or consequential losses or damages that may arise from the use or reliance of this document. Any information, opinions or recommendations contained herein are subject to change at any time, without prior notice. This document may contain forward-looking statements which are often but not always identified by the use of words such as "anticipate", "believe", "estimate", "intend", "plan", "expect", "forecast", "predict" and "project" and statements that an event or result "may", "will", "can", "should", "could " or "might" occur or be achieved and other similar expressions. Such forward-looking statements are based on assumptions made and information currently available to us and are subject to certain risks and uncertainties that could cause the actual results to differ materially from those expressed in any forward-looking statements. Readers are cautioned not to place undue relevance on these forwardlooking statements. AISB expressly disclaims any obligation to update or revise any such forward-looking statements to reflect new information, events or circumstances after the date of this publication or to reflect the occurrence of unanticipated events. AISB and its officers, directors and employees, including persons involved in the preparation or issuance of this document, may, to the extent permitted by law, from time to time participate or invest in financing transactions with the issuer(s) of the securities mentioned in this document, perform services for or solicit business from such issuers, and/or have a position or holding, or other material interest or effect transactions, in such securities or options thereon, or other investments related thereto. In addition, it may make markets in the securities mentioned in the material presented in this document. One or more directors, officers and/or employees of AISB may be a director of the issuers of the securities mentioned in this document to the extent permitted by law. This document is prepared for the use of AISB clients, consultants or Representatives and may not be reproduced, altered in any way, transmitted to, copied or distributed to any other party in whole or in part in any form or manner without the prior express written consent of AISB. AISB and its Representatives accepts no liability whatsoever for the actions of third parties in this respect. This document is not directed to or intended for distribution to or use by any person or entity who is a citizen or resident of or located in any locality, state, country or other jurisdiction where such distribution, publication, availability or use would be contrary to law or regulation. This document is for distribution only under such circumstances as may be permitted by applicable law. The securities described herein may not be eligible for sale in all jurisdictions or to certain categories of investors. Without prejudice to the foregoing, the reader is to note that additional disclaimers, warnings or qualifications may apply based on geographical location of the person or entity receiving this document.

This document has not been reviewed by the Securities Commission Malaysia ("SC"), Federation of Investment Managers Malaysia ("FIMM") and Employees Provident Fund ("EPF"). The SC, FIMM and EPF are not liable for this document and are not in any way associated with this document. The SC, FIMM and EPF are not responsible for the contents herein and do not make any representation on the accuracy or completeness of this document, either in whole or in part.